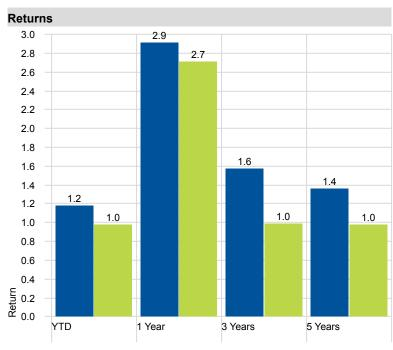
## **Logan Circle Partners Short Duration 1-3yr**

Benchmark: ICE BofAML 1-3Y US Trsy TR USD



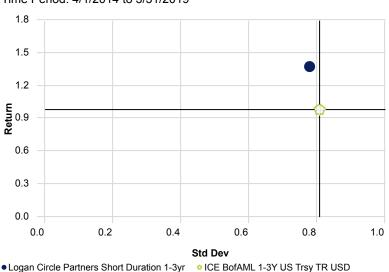
## **Investment Strategy**

The short duration strategy is managed by Logan Circle Partners and the manager believes that market inefficiencies create opportunities for active managers. Using a top-down approach, the team seeks to generate excess returns through actively managed sector, security and yield curve level strategies while containing duration risk. The portfolios generally maintains minimum 'AA-' average credit quality and is indicative of their defensive investment approach for managing client assets.



Logan Circle Partners Short Duration 1-3yr	■ICE BofAML 1-3Y US Trsy TR USD
--	---------------------------------

## **Risk-Reward**Time Period: 4/1/2014 to 3/31/2019





Return Date: 3/31/2019

Logan Circle Partners Short Duration 1-3yr - Top H		Maturity Breakdown	
Portfolio Date: 3/31/2019		1-3 Yr %	66.18
	Portfolio Weighting %	3-5 Yr %	13.41
US Treasury Note 2.125% 2021-01-31	4.75	5-7 Yr %	1.88
US Treasury Note 2023-01-15	2.09	7-10 Yr %	3.64
US Treasury Note 1.125% 2019-12-31	2.09	10-15 Yr %	4.36
Bank of Nova Scotia FRN 2022-04-26	1.83	10-13 11 /0	4.30
US Treasury Note 2022-01-15	1.74	15-20 Yr %	2.36
US Treasury Note 1.25% 2019-08-31	1.56	20-30 Yr %	4.59
US Treasury Note 2020-07-31	1.49	30+ Yr %	3.59
Eversource Energy	1.49	30+ 11 70	3.59
European Invt Bk FRN 2021-10-08	1.27		
Royal Bank Of Canada FRN 2021-02-05	1.13		

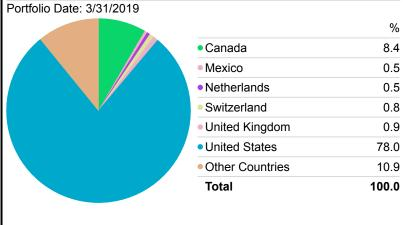
107.0

-ICE BofAML 1-3Y US Trsy TR USD

105.0

## Fixed-Income Sectors

Logan Circle Partners Short Duration 1-3yr



Past performance is no guarantee of future performance. The price of the shares of each Fund and the income received from each Fund may go down as well as up, and investors may note get back the full amount that they invested. Investment in any of the Funds involves risks described in the Funds' prospectus. Currency fluctuations will affect the value of overseas investments.